### •

# XP12 Retrofit Instructions: MODEL NO. XP12RBKT

## **Product description:**

The **XP12 Retrofit Bracket** is an adapter for in-wall nearly flush retrofit installation of a XP12 touch screen.

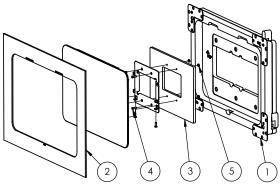
The **XP12 Retrofit Bracket** securely mounts the XP12 touch screen while allowing easy insertion, removal and operation.

#### Key features and benefits:

- Nearly flush with the wall (0.16 in. [4mm] thick on-wall bezel).
- Wall mount may be mounted in any orientation.
- Allows easy insertion and removal of the touch screen.
- Bezel attaches magnetically to the retrofit wall mount base.

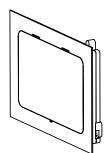
#### **Key properties:**

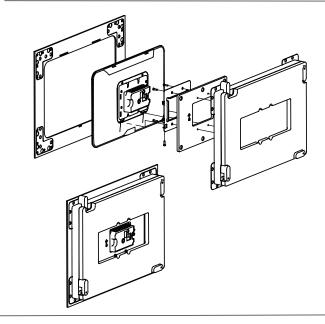
- Dimensions: (W/H/D):
  15.53 in. (394.4mm) X 11.11 in. (282.3mm)
  X 1.66 in. (41mm)
- Weight: 4.84 lbs. (2.2kg)
- Material: Moisture resistant MDF

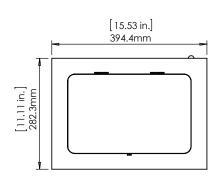


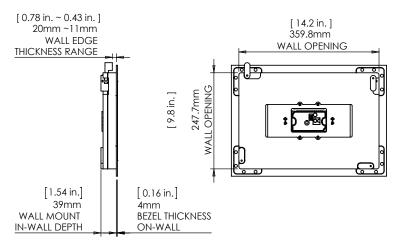
### Adapter kit contains:

- 1. One wall mount base
- 2. One bezel
- 3. One touch panel adapter
- 4. Four M3x12 screws
- 5. Four M3 nuts



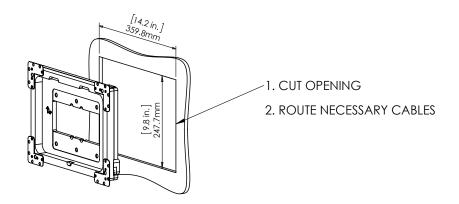


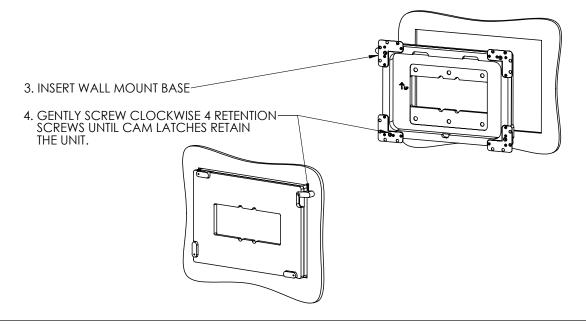


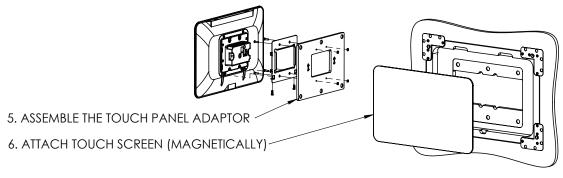


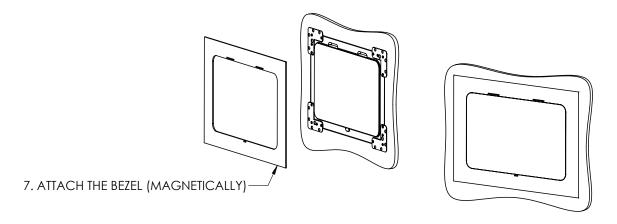


# **MODEL NO. XP12RBKT**









Core Brands, 1800 South McDowell Blvd., Petaluma, CA, 94954 • USA 800-472-5555 • www.corebrands.com

